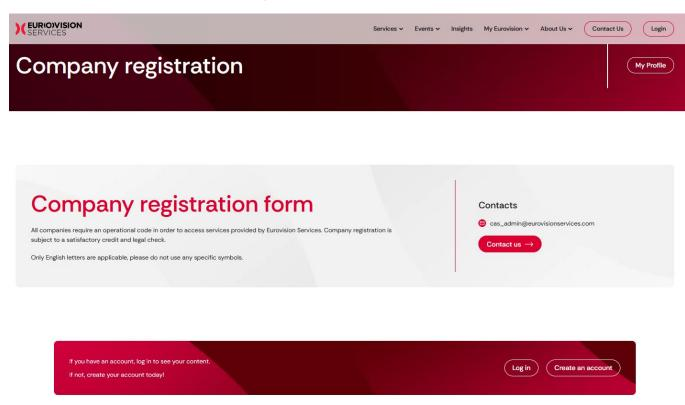


Dear Partner,

Please find below the instructions on how to open an account in **Eurovision Services** Portal and complete the **Company registration**. This process is required to become an official Eurovision Supplier/Customer and to obtain an Operational Code (Ops Code).

https://www.eurovision.net/company-registration



Kindly ensure that you follow the detailed instructions and all steps outlined below:

- Create an account
- Confirm/Verify the created account
- Log in (Sign in)
- Fill Company registration form https://www.eurovision.net/company-registration
- SUBMIT Company registration form

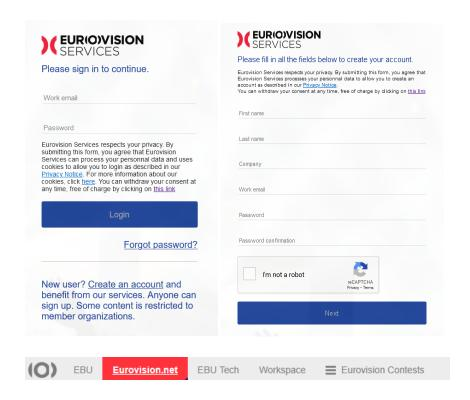
If you have previously created an account, please log in and continue with the next step #3.

Steps:

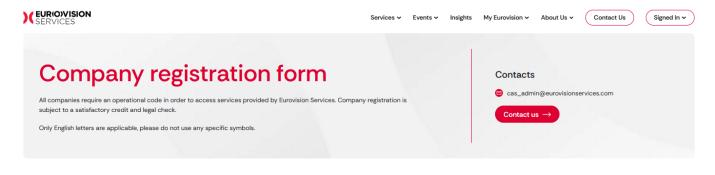
1. Select the "Create an account" option:



Create your user profile:



- 2. Your account will be activated and verified once you confirm it through the email you receive.
- > 3. After signing in (logging on), please follow the link https://www.eurovision.net/company-registration to complete the **Registration form** with your Company's information:





Alternatively, Company registration link can be found by going to the https://www.eurovision.net/ and scrolling down to the bottom of the page, where you will see the Company registration link:



Only English letters are permitted, please avoid using any special character.

All fields marked with an asterisk (*) are mandatory and must be filled. The system will not allow you to submit the form if any mandatory field is left empty.

It is mandatory to provide any necessary attachments and accept the conditions provided.

➤ 4. Once you have filled out all the required fields, please click the "Submit" button.

Upon successful registration, you will receive an automatic email notification containing your Ops Code.

In case of any doubts or issues related, kindly contact:

Suppliers cas_admin@eurovisionservices.com

Customers billing@eurovisionservices.com